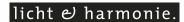


export possibilities exclusive quality | quantity one | full service.



www.licht-harmonie.de



things to make it complete.

Our aim is to design things to be as simple as possible. In this case, that means you have the wall aperture and we have the means to fill it – with an aluminium frame, a glass or wooden door or a combination of both.

Our complete solution additionally offers you a digital tool with comprehensive functions as well as information and intelligent functions covering every aspect of your order. An impressive and exclusive range of glass door designs, wooden doors and the respective purist aluminium frames with corresponding hardware accessories and attractive surface finishes. We also include the tools required for installation and offer a worldwide logistics solution for your new premium product from licht & harmonie.

In this way, we can guarantee that you are free to select the broadest range of dimensions and standards across national and continental borders. We only need the dimensions of your wall aperture to coordinate all the components.

worldwide and exclusive.






licht e) harmonie.

worldwide in motion.

1 aluminium frames

The unmistakable combination of straight lines, minimalism and elegance makes our alumin impulse aluminium frames an exclusive interior design object. The filigree frame trims and the precisely mitred frame corners are evidence of our premium quality par excellence. licht & harmonie has developed a sustainable overall solution from aluminium for the sophisticated integration of interior doors.



White, based on RAL 9016



F1 Aluminium



based on stainless steel matt



Anthracite 703



Black, based on RAL 9005



absolutely purist

The complete solution in a class of its own with all the components perfectly coordinated technically and in terms of their colour.



Every glass door also includes the corresponding hardware sets that perfectly round off your individual glass solution. Various designs and surfaces are available.



Block frames, wall joint profiles and fittings based on matt stainless steel Glass design: ilVero® Finina, motif black/white | surface clear with 4 exclusive crystals.




Surrounding frame, skirting boards and fittings in Anthracite 703 Glass design: ilVero® Galliano, motif white | surface clear with 5 exclusive crystals.

glass constructions

Hinged doors and swing doors with block frames or aluminium profiles

In addition to the most common solutions with hinged doors, sliding doors and swing doors, licht & harmonie also offers you the entire range of all-glass solutions. Whether you need a porch unit for your home, complete room partitioning solutions for an open-plan office, a special room solution for a surgery or are planning an exclusive glass installation that takes sloping roofs into account, we will find the best solution for every installation situation and also manufacture special dimensions of all glass elements as required – right down to the last millimetre, of course.



Block frames and wall joint profiles in black based on RAL 9005, fittings based on matt stainless steel, Glass design: based on Struktura type 8, motif matt | surface clear.



U-profiles and fittings in black based on RAL 9005, Glass design: linesPlus Type 10 black based on RAL 9005, on clear float glass.



U-profiles and fittings in Anthracite 703, Glass design: Gemini, motif clear | surface matt.

licht e) harmonie.

worldwide in motion.

glass constructions

For modern room designs with natural daylight

The great advantage of solutions made entirely of glass is self-evident – you create modern space environments without having to forfeit real daylight. In combination with high-quality aluminium frames and profiles, the range of possibilities open to you is almost endless.



Block frames, wall joint profiles and fittings based on matt stainless steel Glass design: Culinaria, motif white | surface clear.



Block frame and wall joint profiles: white based on RAL 9016, wooden door design: HGM real lacquer white RAL 9016, with concealed wooden door-hinge VB80, side panels and toplight: clear float glass.



U-profiles and fittings based on matt stainless steel, Glass design: Avia horizontal classic white.



Wall joint profiles and fittings based on matt stainless steel, Glass design: clear float glass.

sliding door system tvin 2.0

See for yourself the timeless modern design and technical sophistication. The Tvin 2.0 sliding door system puts your door perfectly in the frame. It features high-quality surfaces and a concealed runner design using ball-bearing mounted rollers to ensure that it runs quietly.

In addition, the Tvin 2.0 system offers automatic door retraction for greater convenience, a continuous brush seal as well as a soft stop and optionally a back lining profile for mounting in front of a frame.



White, based on RAL 9016



F1 Aluminium



based on stainless steel matt



Anthracite 703



Black, based on RAL 9005





Sliding door system Tvin 2.0, wall joint profiles and fittings in F1 Aluminium, Glass design: Combinato, motif matt | surface clear.



Sliding door system Tvin 2.0, U-profiles and fittings in black based on RAL 9005, Glass design: linesPlus type 5, motif black | surface matt.



2 glass diversity


The secret of each of our collections developed in-house is the commitment to bring natural daylight into your home. Every product from licht & harmonie features uncompromising premium quality in design, material, workmanship and technology.

Our philosophy is very clear – we provide premium glass solutions that not only close wall apertures as doors. Our doors are also always felt to be an aesthetic luxury accessory in your stylish home surroundings.

All our products also meet the demanding test criteria of the MPA NRW (Materials Testing Office). We subject our products to recurring endurance tests at that location. In addition to these external tests, we carry out further internal load tests on our in-house test bench.



Glass design: linesPlus type 8, motif black | surface clear.
Sliding door system Tvin 2.0, black based on RAL 9005 | Bar style handle G 420 round, black based on RAL 9005



3 wooden doors

Easy to combine

The exclusivity of our products is also reflected in the impressive combination options of wood and glass doors. The challenge in each case is to develop and match the different surfaces, finishes and requirements to produce perfect products.

In conjunction with the specialised brands of the Grauthoff Door Group, surfaces are precisely coordinated with the design and development teams and individual door and space solutions are created that can be holistically adapted to the respective property. In this way, we are able to offer the entire range of doors, including wooden doors of course.


The timeless wooden door generates a convincingly aesthetic modern effect in combination with the purist aluminium frame, which provides the appropriate surround for your high-quality wooden door.



Astra, Pinea Silver, horizontal CPL



Glass door design, Corteo classic white



Astra Onyx matt CPL



Grigio horizontal veneered with matt real wood



HGM white lacquer based on RAL 9016 CPL





Aluminium frames, skirting board and fittings based on matt stainless steel Wooden door: panelling titanium horizontal



Aluminium frames, skirting board and fittings based on matt stainless steel

Doors from left to right: Wooden door, white lacquer based on RAL 9016 | Glass door, Avia horizontal Classic White and wooden door, panelling titanium horizontal.

4 L&H direct

Complete, digital solution

L&H Direct is a complete and comprehensive tool with information about our products that facilitates order processing. In connection with the licht & harmonie products, it also simplifies communication.

Support with decision-making

L&H Direct offers great support for on-site consultation through high-quality product images and comprehensive technical information. Thanks to modern web technology, L&H Direct can be accessed and used on all devices. In addition, the tool is up to date every time it is called up, as all the data we maintain is constantly updated.



Product configuration

A special feature is the intuitive product configurator, which uses automatic error prevention to ensure that even inexperienced users can only enter correct configurations. This intelligent mode of operation also guarantees that demanding door configurations do not present any particular hurdles.

Product costing


In connection with your configuration, you

Technical details

As you would expect, L&H Direct also offers a wide range of technical drawings and further information about the licht & harmonie product range. At the end of the process, this complete tool should leave no questions unanswered.

Language and currency

Various languages and currencies are also available for L&H Direct.



5 logistics

Complete package

When it comes to logistics, we also strive to keep the challenges of shipping as simple as possible. This is why we do not want to leave any questions unanswered here and offer you a simple but complete solution.

For us, it is not only such aspects as reliability, transport reliability and on-time delivery that play a role in global logistics. In transport boxes specially packed for you, you will find not only your high-quality product but also other utensils that you need for the installation and care of your exclusive glass solution. This includes, among other things, the right tools, care instructions and additional technical information.

In other words, we will always offer you an individually configured complete solution consisting of high-quality aluminium frames, exclusive glass or wooden doors including the corresponding fittings as well as the logistical processing with corresponding advice. Our philosophy also includes being able to offer you this complete package from an MOQ of one.



Shipping



Truck transpor



Safe glass transport



To any place



Individual support



Assembly tools



Delivery on time



We love what we do

quantity one worldwide.

Contact

Trained service team

High quality standards, clear communication and friendly, satisfaction-orientated customer service are the secret of our daily customer contacts.

Our ambition is to be able to help you as a customer. This is why we rely on a specially trained service team that is not only familiar with the actual product advice, but also with the associated technical issues. In principle, we will of course also advise you on all other questions regarding the licht & harmonie product range, processing of your order and, if necessary, make recommendations. Together with you, we will find the best individual solution for you.

Our multilingual service team will also take care of any requests for changes to your order, provide you with information on delivery times and prices, discuss the logistical process with you and, if required, provide you with further sales literature and advisory documents.

In this way, we aim to ensure that you not only enjoy your new licht & harmonie quality product, but also remember our customer service in the best possible positive light.



I look forward to hearing from you.



Exclusive aluminium frames for glass and wooden doors, complex glass system solutions with aluminium frames and profiles, sliding door systems, fittings, premium glass options, wooden doors, L&H Direct as well as worldwide logistics and consulting.

From a single source.

licht e) harmonie.

worldwide in motion.

licht & harmonie Glastüren GmbH Brandstraße 81 | 33397 Rietberg, Germany www.licht-harmonie.de







© 2023 by licht & harmonie Glastüren GmbH | Colour and texture deviations are possible due to variations in the printing process. Photos: licht & harmonie Glastüren GmbH, freepik, flaticon, iStock, Shutterstock.com | concept & design: licht & harmonie Glastüren GmbH. Specifications subject to alteration without prior notice. | All models are protected designs. | No liability for typesetting and printing errors. | Current as of: 04/2023